



Kurdistan Region Government Ministry of Planning Kurdistan Region Statistics Office







Tourism Establishment Survey in Kurdistan Region 2020

Trade Statistics Department february 2024



Kurdistan Region Government Ministry of Planning Kurdistan Region Statistics Office

Tourism Establishment Survey in the Kurdistan Region 2020

Trade Statistics Department february 2024

©february 2024 Ministry of planning/ Kurdistan Region Statistics Office Suggested citation:

Kurdistan Region Statistics Office, 2024, Trade Statistics Department, Tourism Establishments Survey in Kurdistan Region 2020, Erbil, Kurdistan Region, Iraq.

For more information please contact:

Website: www.krso.gov.krd
Mobile: 07508963143

Email: contact@krso.gove.krd

ID number: 93

Appreciation

The Kurdistan Region Statistical office would like to express its gratitude to the directors and employees of the govrenarate statistics offices who participated in this survey. And would also like to thank the General Board of Tourism of the Kurdistan Region and the govrenarate boards for their assistance in conducting this survey. Many thanks to all the tourism unit owners who cooperated with teams in filling out the questionnaires.

We hope that this report will be useful for everyone to promote and develop this sector in particular and the economy of the Kurdistan region in general.

The committees and teams of tourism Establishments Survey

High committee

1. Serwan Mohamed Muhialdeen President of KRSO

NN3C

2. Amal Jalal Mohammad Member/ the head of the tourist board

3. Mahmod Othman Maruf

Member/ the general supervisor of surveys in Sulaymaniyah

governorate

4. Shwan Jabar Fatah Member/ the head of Sulaymaniyah governorate statistics directorate

5. Saman Izaddin Rashid
 6. Chyavan Abdulrazaq Sleman
 7. Shaima Mohammad Shaker
 Member/ the head of Erbil governorate statistics directorate
 Member/ the head of Duhok governorate statistics directorate
 Member/ Survey coordinator/ the director of trade statistics

Analysis and report preparation team

Shaima Mohammad Shaker Director
 Viyan Mustafa Qader Member
 Begard Sabir Aziz Member

Report Translation team

- 1. Hadar Heso Mirkhan
- 2. Jeger Jabali Faqyazddin

Publishing Design

1. Chiman Borhan

Field Team

Erbil Governorate

Sami Abdullah Naqib
 Mariwan Hasan Abdullah
 Mojda Fakhraddin Rasul
 Bashdar Ahmad Kheder
 Rebin Qarin Taha
 Nask Salam Saleh
 Local Supervisor
 Enumerator
 Enumerator
 Enumerator
 Data Recorder

Sulaymaniyah Governorate

rebar Bakhtyar Abdullah
 Guna Nori Ali
 Shiraz Najib Karim
 Suma Sabah Ali
 Zuzk Kamal Mohammad
 Nyaz Kamal Aboubaker
 Local Supervisor
 Enumerator
 Enumerator
 Data Recorder

Duhok Governorate

Abdulsetar Mohammad Abdullah
 Darav Abdullah Naser
 Mohammad Tayeb Qasem
 Saliwa Sada Mikhail
 Hakar Haji Naser
 Hakar Jalal Qasm
 Azad Hasan Jasm
 Local Supervisor
 Enumerator
 Enumerator
 Enumerator
 Data Recorder

Preface

Kurdistan Region attracts many tourists by its beautiful nature and historical places. The tourism sector is a vital part of the development of the economic sector in the Kurdistan Region, as well as many other countries, through creating job opportunities, bringing hard currency, and contributing to GDP. Kurdistan Region government is making efforts to invest in this sector toward development of tourism projects, by establishing the "General Board of Tourism" in order to attract foreign and local tourism companies and investors.

Tourists and tourism projects create job opportunities and become a source of livelihoods for many people who work in tourism establishments, restaurants, markets, and alikes and therefore, providing an accurate and reliable data that plays a significant role in the success of projects. For this purpose, KRSO is working to provide various information and data to planners and decision-makers and empowering them to strengthen the economy of the region.

To meet the needs for accommodation of tourists, tourism establishments were created and their numbers increased, so it was necessary to have reliable data on the number of such places, their types, and number of tourists and the capacity of these places, in order to organize these locations in terms of quantity and quality. For this purpose and through this report, we present the data of tourism establishments in the Kurdistan Region and hope it helps the improvement of the tourism sector and economic development of the Kurdistan Region.

Here, we would like to thank staff of KRSO and the Tourism Board for conducting this survey. We also express our gratitude to the governorate's statistical directorates and the region's administrations for their participation in the survey and making efforts to successfully finish it. Furthermore, we are grateful to all the owners of hotels, motels, and tourist complexes who sincerely cooperated and answered the questions of the survey.

We hope that this report will be useful for all users to promote and develop this sector and the economy of the region.

Serwan Mohamed Muhialdeen President of Kurdistan Region Statistics Office

Contents

AppreciationI	
PrefaceIV	
List of TablesVI	
List of FiguresVII	
Introduction1	
Objectives2	
Definitions3	
Data quality5	
Survey methodology5	
1. Survey form5	
2. Survey framework5	
2.1. Sample size and sample selection method6	
3. Field work6	
3.1. Training course	6
4. Data entry	7
4.1. Training of the data entry staff	7
Results7	
Survey Form	

List of Tables

Table 1: Number of tourism establishments in Kurdistan Region by type and governorate in 202015 Table 2: Number of tourism establishments in Kurdistan Region by classification and governorate in 2020 15
Table 3: Number of tourism establishments by type, sector, category and governorate in Kurdistan Region
2020
Table 4: Number of tourism establishments by legal status & governorate in Kurdistan Region in 2020 comparing to 2019, 2016, 2013, 2012 & 2009
Table 5: Number of tourism establishments by having & not having work permits and governorate in 202017
Table 6: Number of tourism establishments by governorates, having & not having health licenses and validity of the license in 2020
Table 7: Number of tourism establishments by type of service and governorates in 202018
Table 8: Number of hotels, motels, tourism apartments, rooms, beds, night stays and visitors by governorates in 2020
Table 9: Number of visitors in tourism establishments by citizenship, bed/day, and governorates in 2020 .19
Table 10: Number of night stays by classification of tourism establishments and governorates in 202020
Table 11: Number of visitors in tourism establishments by classification of tourism establishments and governorate in 202020
Table 12: Number of workers in tourism establishments in Kurdistan Region by governorate, sector, gender, citizenship, duty in 202021
Table 13: Wages and allowances paid to workers in tourism establishments by gender, citizenship and sector in 2020 (value in 1000 dinars)22
Table 14: Value of in-kind benefits paid to workers in tourism establishments by governorate in 2020 (value in 1000 dinars)24
Table 15: Participation of tourism establishments for the benefit of workers by governorates in 2020 (value in 1000 dinars)24
Table 16: Value of Purchasing and selling of stored item in tourist establishments by type of items and governorates in 2020 (value in 1000 ID)24
Table 17: Amount and the value of purchased items in tourism establishments by sector and governorates in 2020 (value in 1000 ID)27
Table 18: The value of the first and the second storage and the value of sold and purchased goods in
tourism establishment in Kurdistan Region by category, sector, and governorate in 202031
Table 19: Total income from tourism establishments by types, and governorate in 2020 (value in billion ID)32
Table 20: Total income from tourism establishments in Kurdistan Region by classification, sector, and governorates in 2020 (value in 1000 ID)33
Table 21: Necessaries in tourism establishments by types and governorate in 2020 (value in 1000 ID)34
Table 22: Service expenditure in tourism establishments by type of expenditures, sector and governorates in 2020 (value in 1000 ID)
Table 23: Exchanges expenditures in tourism establishments by type of expenditures, sector and governorate in 2020 (value in 1000 dinars)36
Table 24: Expenditure of goods, services and exchanges in tourism establishments by governorate in 2020 (value in 1000 ID)
Table 25: Interest, land rent, estimated rent of buildings and equipment in tourist establishments by governorate in 2020 (value in 1000 ID)
Table 26: Value of fixed properties by governorates in tourism establishments in 2020 (1000 ID)37
Table 27: Value of fixed properties at the ends of the year by type, sector & governorate in tourism establishments in 2020
Table 28: Balance at the end of the year in tourism establishments by category, properties, and governorate in 2020 (1000 ID)

List of Figures

Figure 1: Comparison between the number of tourism establishments in Kurdistan Region in 2020,
2019, 2016 & 2013
Figure 2 : Percentage distribution of tourism establishments at the level of governorates in
Kurdistan Region in 2020 8
Figure 3: Comparison between tourism establishments in Kurdistan Region in 2020 & 2019 by
classification9
Figure 4: Distribution of tourism establishments at the level of governorates in Kurdistan Region in
2020 by classification9
Figure 5 : Number of visitors in tourism establishments at the level of governorates and Kurdistan
Region in 2020 & 2019
Figure 6: Number of stayed nights in tourism establishment at the level of governorate and
Kurdistan Region in 2019 & 2020
Figure 7: Number of workers in tourism establishments at the level of Kurdistan Region in 2020
comparing to 2019, 2016, & 2013
Figure 8: Number of workers in tourism establishments at the level of governorate in 2019 and
2020
Figure 9: Amount of salaries and in-kinds paid to workers in tourism establishments in Kurdistan
Region (Billion ID) for the years 2013, 2016, 2019, & 2020
Figure 10: Percentage distribution of salaries and in-kinds for workers working in tourism
establishments in Kurdistan Region in 2020 12
Figure 11: Total income from tourism establishments (billion IDs) in Kurdistan Region for the years
2013, 2016, 2019, and 2020
Figure 12 : Total income from tourism establishments (billion IDs) at the level of governorate in
Kurdistan Region in 2020
Figure 13: total expenditure (Billion ID) in tourism establishment in Kurdistan Region, excluding
salaries and in-kinds in 2013, 2016, 2019, & 2020
Figure 14: Percentage distribution of expenditures in tourism establishments at the level of
governorate in 202014

Introduction

Kurdistan Region is one of the regions that many tourists visit because of its beautiful nature, historical sites, stability and security, especially after 2009, when the number of tourists increased year by year and the tourism sector started a new phase as an important source of economy growth.

Since then, Kurdistan Region Statistical Office (KRSO) works annually to collect detailed statistical data on tourism establishments and the situation of tourism sector in Kurdistan Region. For this purpose and subject to availability of budget, it conducted the tourism establishment surveys for the years 2009, 2012, 2013, and 2015. Following 2016, the survey wasn't conducted due to the war against ISIS, poor security situation in Iraq, the budget cuts by the Iraqi federal government, the spread of the coronavirus and travel ban between governorates and countries. In 2021, KRSO, in cooperation with CSO and in coordination with the General Board of tourism, conducted the survey for 2019 in Iraq and Kurdistan Region. The survey provided number of important data such as the number of tourism establishments, the number of domestic and foreign tourists, the number of nights stay, the number of workers, expenditure and income of the tourism establishments, etc.

This survey includes tourism establishments that are in operation and excludes those that are closed or under renovation.

Objectives

The purpose of this report is to provide statistical data on the tourism sector in the Kurdistan Region, as a reliable source for all those involved in the tourism sector, in order to plan and make proper decisions for the development and improvement of the tourism sector and economy in the Kurdistan Region.

The most important indicators resulted in this survey are:

- The number of operating tourism establishments by category and governorate
- Services provided in tourism establishments
- The number of workers in tourism establishments by gender, type of work, and governorate
- The number of guests and nights spent by governorate and nationality
- Income and expenses of tourism establishments

Definitions

Tourism establishments: Tourism establishments refer to places where tourists live and use during their trips instead of their place of residence that includes hotels, motels, apartments, and tourism complexes, where all facilities and services are provided and managed under a special administrative unit. In the Kurdistan Region, tourism establishments are classified according to the type of service provided, from high class, which has five stars, to local, without any star.

Hotel: Hotel is a tourism establishment that provides accommodation for people instead of their place of residence to temporarily live or stay in, where all necessities such as beds, bathrooms, and toilets (WC) are available. A hotel is a large place where an increased number of people (more than houses) stay and is run by people who have skills in the hotel field.

Motel: Motel refers to a place provides travelers with a place to stay and having parking area. The services which are offered by motels are less than what offered by hotel. Motels are categorized by the size of services they provide.

Tourism apartment: It refers to a place provides travelers with more space than a normal room with a place for cooking and other basic services. It is categorized by the size of services it provides.

Tourism complex: It refers to a group of tourism buildings where different services are provided and categorized by the size of services it provides and managed under a specific administrative unit.

Number of guests: It is the number of guests who are local or from other countries that stay in tourism establishments for a specific time (according to check in and check out time).

Number of nights stayed (beds reserved): The total number of nights the guests stay in tourism establishments on bed or room basis for a specific time period.

Total revenue of tourism establishments: Includes the income from tourism establishments for the services provided to guests such as accommodation, the rent of shops, markets, restaurants, parking and other services such as swimming pools, massage and laundry, the rent of cars belonged to the tourism establishments, rent of ceremony halls, opening of exhibitions and conferences, as well as the value of food and drinks sold in restaurants and cafeterias.

Occupied Rooms: They are rooms that guests have already booked and paid for them.

Value of sales: It is the value of goods and services, which is directly or indirectly provided to guests in tourism establishments.

Other incomes: It refers to income earned from other services provided to guests which have not been mentioned with other items such as swimming pools, washing and laundry, Internet service,

renting private cars belonged to tourism establishments, holding parties and renting of ceremony halls, opening Exhibitions and similar.

Tourism Establishments classification

Tourism establishments are classified by the level of services they provide and broken down into categories: Five –star, Four-stars, Three-star, Two- star, One- star, and national establishments that have no stars.

Ownership of the building

There are three types of building ownership as follows.

Public: It is a government building and owned by government.

Private: It is a private building owned by one or more persons.

Mixed: It is jointly owned by government and private sector.

Administrative Ownership: in terms of management of tourism establishment, just like building ownership, there are three types of administrative ownership, which are public, private, and mixed.

Legal status: It legally determines the type of ownership of tourism establishments which are public, private and mixed. Private and mixed ownerships consist of the following four types:

Sole company: the owner of this type of company is an ordinary person who is responsible for the business of the company and is not limited to all affiliates of the company.

- 1. **Partnership or Joint venture company:** this type of company comprises of several persons not less than 5 and have their own share out of the total share and have the responsibly for the depts by the value of their share.
- 2. **Limited liability Company:** This type of company comprises of several persons- not more than 25 and have their own share and have the responsibility of all related to company each by the value of their share.
- Cooperative (Joint stock) Company: Is a company that comprises of several common persons (2-10) who have their own share and have jointly unlimited responsibility of all related to the company.

4

Data quality

In this survey, all measures have been taken to obtain reliable data and reduce the statistical and non-statistical errors. All these procedures have been explained in the methodology of the survey as follows:

Survey methodology

To achieve accurate results in any survey, there is need for preparation and planning in advance. Therefore, like any other survey, the preparations were made and methods were determined to carry out the tourism establishment survey. Below are all the methods and preparations stages made to conduct the survey.

1. Survey form

The questionnaire of the survey was developed by the Central Statistical Agency of Iraq (CSO) and approved after taking into consideration the observations of Kurdistan Region Statistics Office (KRSO) and international standards. The form is available in both Arabic and Kurdish languages, in which the information of every year is collected in the following year, for example, data of 2020 will be collected in 2021.

The survey form includes the following sections:

- **Preliminary information:** Referring to the name of the tourism establishment, the name of the owner, address and location.
- **General information:** Referring to the ownership, classification, legal status, license and year of establishment.
- Capacity: Referring to the number of rooms, beds and services.
- **Employees:** Referring to the number of workers or employees according to their citizenship, gender, type of work, wage and in-kind donations.
- **Visitors and night stays:** Referring to the number of visitors and their night stays according to their citizenship and governorates.
- **Income and expenditure:** referring to the types of income and expenditure according to the needs of the tourism establishment.

2. Survey framework

The survey framework was obtained from Kurdistan Region Tourism Board and the General Directorate of Tourism (Erbil, Sulaymaniyah and Duhok). The information on national hotels was obtained from the list of national hotels and restaurant community. The list includes all the tourist establishments registered in the Kurdistan region until 31/12/2019 establishments that were regularly in operation and numbered 867 establishments, but those that were closed or haven't license were not included in this survey.

2.1. Sample size and sample selection method

To select the sample, in the tourism survey, it was relied on the random sample method based on the frame of the tourism establishments for 2020. According to the frame, for the tourism establishment numbering 45 and above, sampling method has been used based on the classification they are placed (number of stars) and governorates. The following formula has been used for calculating sample size:

$$\frac{Nh}{N} * n = nh$$

In which,

 $\it nh$ = The sample size of Tourism establishments for Each classification or category (only in

operation ones)

Nh= The total sample size of Tourism establishments for Each classification or category (in

operation and not in operation ones).

n= The sample size of Tourism complexes (only in operation ones)

N= The total sample size of Tourism complexes (in operation and not in operation ones)

The sample form was used for tourism establishment survey in both Erbil and Sulaymaniyah governorates based on the classification of the Establishments, but in Duhok governorate it was comprehensive.

3. Field work

3.1. Training course

In order to conduct field work, only those employees were selected from Kurdistan Region Statistics Office (KRSO) and statistics directorates in the governorates who had full ability and experiences in the field work. After the assignment, in coordination with the Iraqi Central Statistics Organization (CSO), KRSO held two 3-day courses in Sulaymaniyah governorate / Sulaymaniyah Statistics Directorate between 14-16/6/2021. The first course was held to train enumerators on how to fill out forms for the years 2019 and 2020, as well as how to practically deal with the owners of the tourism establishments and understanding them, identifying obstacles and solving them. At the same time, the second course was held for training data recorders on how to record data according to the Access Program which is used for this survey. On the last day of the course, a test was conducted on the survey questionnaire. It is worth mentioning that the data for the year 2020 and the year 2019 was collected simultaneously due to the spread of the coronavirus and the lockdown in 2020, when most of the tourist establishments were closed for much of the year.

3.2. Organizing and managing the field work

Following the end of the courses, the teams were divided over governorates according to the sample size of tourism establishments for each governorate. The fieldwork lasted two months from 20/6 to 20/8/2021. There were three teams with three local supervisors, each supervising the field work in their own governorate. The central supervisor from KRSO and CSO supervised the teams in the governorates to follow up the field work process and data collection.

3.3. Data collection and field audit

In this survey, data were received directly from the owners of the tourism establishments and recorded in a standard form. The field work of this survey was completed on 20/8/2021. To monitor the fieldwork, local supervisors visited the field team and checked the forms to correct any errors through the researcher or returned to the field to verify the records Forms to download on computer.

4. Data entry

4.1. Training of the data entry staff

Following the field work and verification of the questionnaires, the process of data entry was done using Access program in the statistical directorate of each governorate. Then, under the supervision of the head of the trade statistics department, the forms along with CD of data were sent to CSO for data cleaning, analyzing and tabling after transferring data from Access to Excel program to finalize data and making available in a statistical report.

Results

In 2020, in Kurdistan region, the number of tourism establishments that were in operation was 867, where it shows an decrease of 0.6% compared to 873 tourism establishments in 2019 (Figure 1). At the level of governorates (Figure 2), Erbil governorate has the highest percentage rate of tourism establishment with 55%, followed by Sulaymaniyah governorate with 31.7% and Duhok governorate with 13.3%.

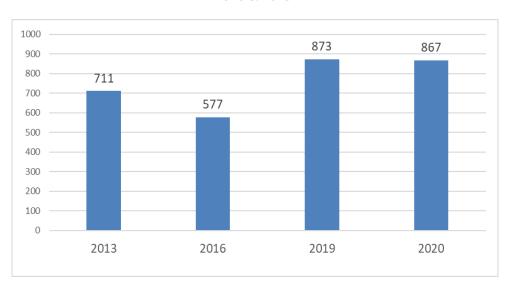
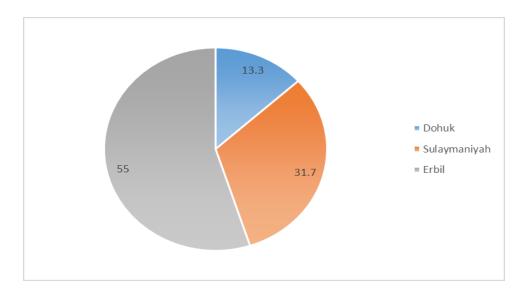


Figure 1: Comparison between the number of tourism establishments in Kurdistan Region in 2020, 2019, 2016 & 2013

Figure 2 : Percentage distribution of tourism establishments at the level of governorates in Kurdistan Region in 2020



Regarding the ranking of tourism establishments in Kurdistan Region, there is not a significant change in the number of establishments in 2020 compared to 2019 (Figure 3). In 2020, at the level of Kurdistan Region, the tourism establishments of 5-star numbered 24 accounting for 2.7%; 4-stars was 88 accounting for 10%; 3-stars was 129 accounting for 14.8%; 2-stars was 181 accounting for 20.8%; 1-star that recorded the highest number of 233 accounting to 26.8%; and nationals has a record of 212 comprises 24.4% of the total tourism establishments in Kurdistan Region. At the level of governorates, Erbil governorate has the highest number of tourism establishments followed by Sulaymaniyah and Duhok governorates.

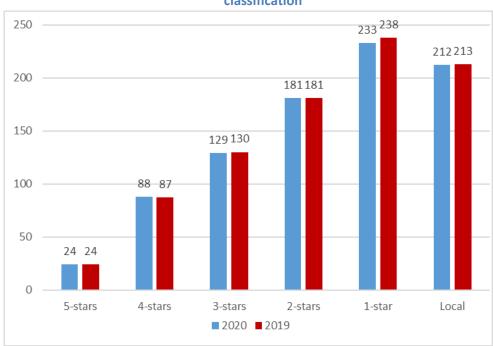
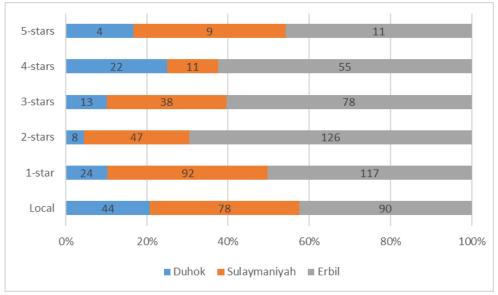


Figure 3: Comparison between tourism establishments in Kurdistan Region in 2020 & 2019 by classification

Figure 4: Distribution of tourism establishments at the level of governorates in Kurdistan Region in 2020 by classification



According to the results, at the level of Kurdistan Region, the number of visitors in 2020 was 2,027,119, where it shows a decrease of 44.5% compared to 2019 (3,652,652 visitors). Also, the number of stayed nights in 2020 (3,141,562) show a decrease of 43.8% compared to 2019 (5,598,422). Regarding the number of visitors and stayed nights at the level of governorates. The reason for this decrease is generally due to the weakening of the economic and financial state, the spread of the coronavirus and the curfew that prevented the arrival of domestic and foreign tourists and foreign visitors to Kurdistan region, figure 5 and 6 show more details.

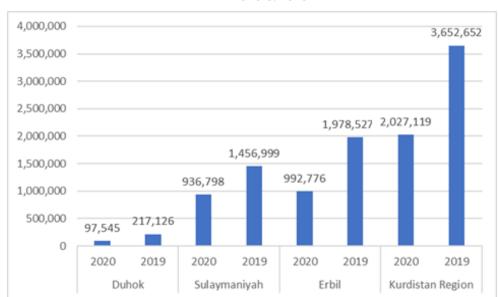


Figure 5 : Number of visitors in tourism establishments at the level of governorates and Kurdistan Region in 2020 & 2019

Figure 6: Number of stayed nights in tourism establishment at the level of governorate and Kurdistan Region in 2019 & 2020

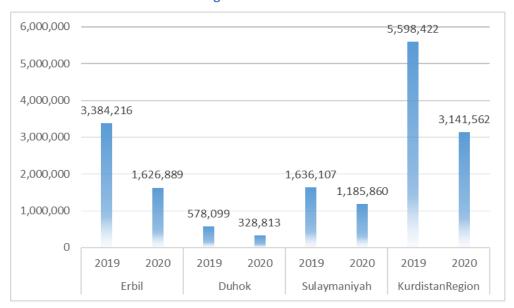


Figure 7 shows the number of workers in the tourism establishments in Kurdistan Region for the years 2020, 2019, 2016 and 2013. In 2020, 6,690 workers have been involved in tourism establishments, where it shows a decrease of 5.5% compared to 2019, this decrease is generally due to the weakening of the economic and financial state, and the spread of the coronavirus. In Figure 8, Duhok governorate had the highest rate of reduction the number of workers (%28), followed by Erbil governorate (%5.9), But Sulaymaniyah governorate had the increase by %5 with the number of workers in 2020.

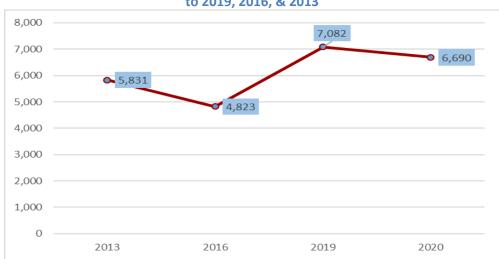


Figure 7: Number of workers in tourism establishments at the level of Kurdistan Region in 2020 comparing to 2019, 2016, & 2013

Figure 8: Number of workers in tourism establishments at the level of governorate in 2019 and 2020

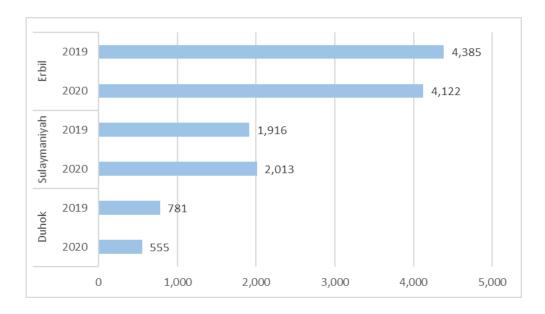


Figure 9 shows the total salaries and benefits paid to employees working in tourism establishments in Kurdistan Region for the years 2020, 2019, 2016 and 2013. According to the data, the total salaries and benefits of employees for 2020 reached 37.914 billion dinars with a decrease of 21.3% compared to 2019 (48.183 billion dinars).

Figure 10 shows the percentage of salaries and benefits paid to employees working in tourism establishments at the level of Kurdistan Region in 2020. At the level of governorates, the highest salary rate was in Erbil governorate with 61.3%, followed by Sulaymaniyah governorate with 34.6% and Duhok governorate with 4%.

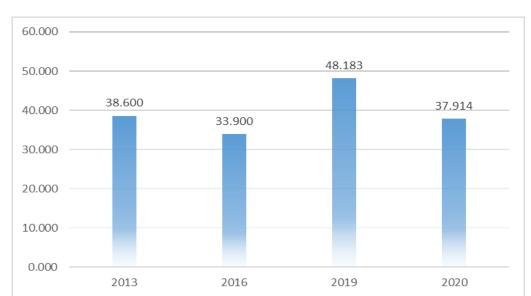


Figure 9: Amount of salaries and in-kinds paid to workers in tourism establishments in Kurdistan Region (Billion ID) for the years 2013, 2016, 2019, & 2020

Figure 10: Percentage distribution of salaries and in-kinds for workers working in tourism establishments in Kurdistan Region in 2020

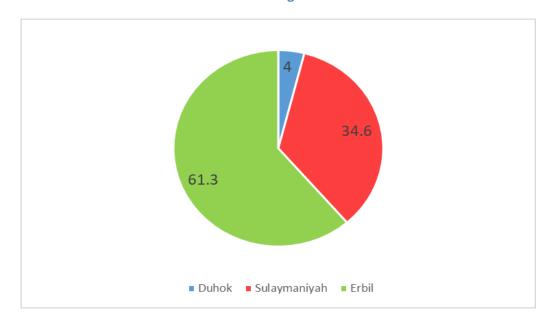


Figure 11 shows the total income achieved from tourism establishments for the years 2020, 2019, 2016 and 2013 at the level of Kurdistan Region. In 2020, the total income from tourism establishments in Kurdistan Region was about 232.039 billion IDs, where it shows a decrease of 32.6% compared to 344.770 billion IDs in 2019. At the level of governorates, Erbil governorate ranks first with the highest income, followed by Sulaymaniyah and Duhok governorates.

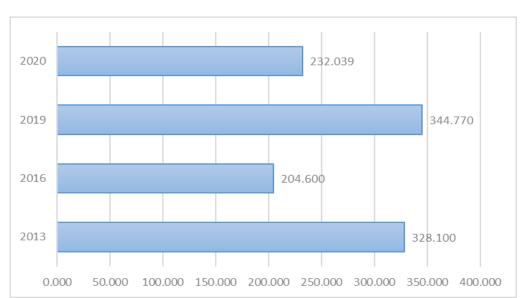
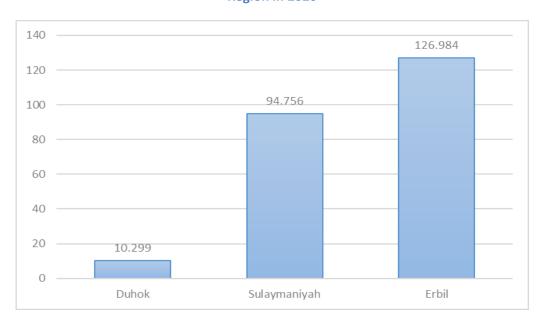


Figure 11: Total income from tourism establishments (billion IDs) in Kurdistan Region for the years 2013, 2016, 2019, and 2020

Figure 12 : Total income from tourism establishments (billion IDs) at the level of governorate in Kurdistan Region in 2020



In 2020, excluding salaries and in-kinds, the total expenditure in tourism establishments in Kurdistan Region reached 78.193 billion IDS with a decrease of 30.4% compared to 112.448 billion dinars in 2019 (Figure 13). At the level of governorates, the percentage distribution of expenditures in 2020 is as follows: Erbil governorate has the highest rate of expenditure (63%), followed by Sulaymaniyah governorate (31%) and Duhok governorate has the lowest rate of expenditure (6%) (Figure 14).

Figure 13 : total expenditure (Billion ID) in tourism establishment in Kurdistan Region, excluding salaries and in-kinds in 2013, 2016, 2019, & 2020

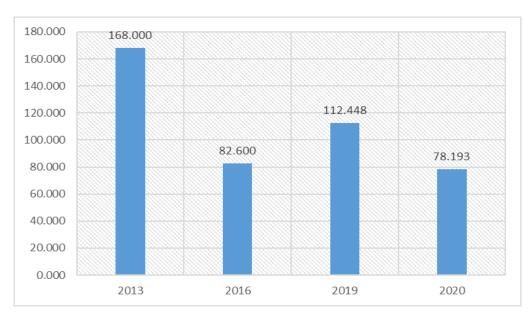


Figure 14: Percentage distribution of expenditures in tourism establishments at the level of governorate in 2020

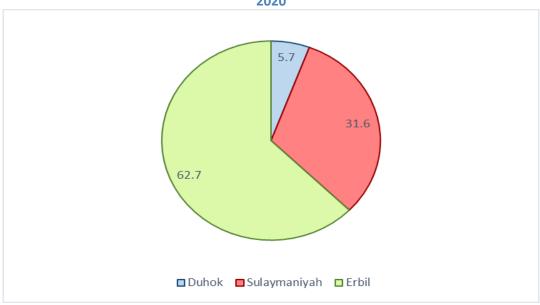


Table 1: Number of tourism establishments in Kurdistan Region by type and governorate in 2020

Governorate	Hotel	Motel	Apartment	Tourism complex	Total
Duhok	78	33	0	4	115
Sulaymaniyah	169	83	0	23	275
Erbil	358	41	10	68	477
Kurdistan Region	605	157	10	95	867

Table 2: Number of tourism establishments in Kurdistan Region by classification and governorate in 2020

		Kurdistan Region		
Classification	Duhok	Sulaymaniyah	Erbil	Kuruistan Kegion
5-stars	4	9	11	24
4-stars	22	11	55	88
3-stars	13	38	78	129
2-stars	8	47	126	181
1-star	24	92	117	233
Local	44	78	90	212
Total	115	275	477	867

Table 3: Number of tourism establishments by type, sector, category and governorate in Kurdistan Region 2020

Governorate	Type of tourism establishment	Sector	5-stars	4-stars	3-stars	2-stars	1-star	Local	Total
		Private	2	20	7	6	16	26	77
	Hotel	Mixed	1	0	0	0	0	0	1
		Total	3	20	7	6	16	26	78
	Motel	Private	0	2	3	2	8	18	33
Duhok	iviotei	Total	0	2	3	2	8	18	33
Dunok	Tourism	Private	1	0	3	0	0	0	4
	complex	Total	1	0	3	0	0	0	4
		Private	3	22	13	8	24	44	114
	Total	Mixed	1	0	0	0	0	0	1
		Total	4	22	13	8	24	44	115

Governorate	Type of tourism establishment	Sector	5-stars	4-stars	3-stars	2-stars	1-star	Local	Total
	Hotel	Private	7	10	14	19	51	68	169
	посеі	Total	7	10	14	19	51	68	169
	Motel	Private	0	0	14	28	31	10	83
Sulaymaniyah	iviotei	Total	0	0	14	28	31	10	83
Sulayillalliyali	Tourism	Private	2	1	10	0	10	0	23
	complex	Total	2	1	10	0	10	0	23
	Total	Private	9	11	38	47	92	78	275
	TOtal	Total	9	11	38	47	92	78	275
	Hotel	Private	9	46	58	97	88	60	358
	notei	Total	9	46	58	97	88	60	358
	Apartment	Private	0	0	0	0	10	0	10
	Apartment	Total	0	0	0	0	10	0	10
Erbil	Motel	Private	2	9	0	10	0	20	41
EIDII	iviotei	Total	2	9	0	10	0	20	41
	Tourism	Private	0	0	20	19	19	10	68
	complex	Total	0	0	20	19	19	10	68
	Total	Private	11	55	78	126	117	90	477
	TOtal	Total	11	55	78	126	117	90	477
		Private	18	76	79	122	155	154	604
	Hotel	Mixed	1	0	0	0	0	0	1
		Total	19	76	79	122	155	154	605
	A so a set see a set	Private	0	0	0	0	10	0	10
	Apartment	Total	0	0	0	0	10	0	10
Kurdistan Bogian	Motol	Private	2	11	17	40	39	48	157
Kurdistan Region	Motel	Total	2	11	17	40	39	48	157
	Tourism	Private	3	1	33	19	29	10	95
	complex	Total	3	1	33	19	29	10	95
		Private	23	88	129	181	233	212	866
	Total	Mixed	1	0	0	0	0	0	1
		Total	24	88	129	181	233	212	867

Table 4: Number of tourism establishments by legal status & governorate in Kurdistan Region in 2020 comparing to 2019, 2016, 2013, 2012 & 2009

Governorate	Public sector	Sole company	Partnership or Joint venture company	Cooperativ (Joint stock Company	() liability	Total
Duhok	0	114	1	0	0	115
Sulaymaniyah	0	269	0	0	6	275
Erbil	0	396	40	20	21	477
Total for Kurdistan Region 2020	0	779	41	20	27	867
Total for Kurdistan Region 2019	0	806	41	9	17	873
Total for Kurdistan Region 2016	3	531	13	1	28	576
Total for Kurdistan Region 2013	6	658	26	12	9	711
Total for Kurdistan Region 2012	3	565	38	1	7	614
Total for Kurdistan Region 2009	8	290	9	6	2	315

Table 5: Number of tourism establishments by having & not having work permits and governorate in 2020

Governorate	Wor		
	Work permit	Without work permit	Total
Duhok	96	19	115
Sulaymaniyah	245	30	275
Erbil	427	50	477
Kurdistan Region	768	99	867

Table 6 : Number of tourism establishments by governorates, having & not having health licenses and validity of the license in 2020

Governorate	With li	cense	Without license
	unexpired	Expired	
Duhok	115	0	0
Sulaymaniyah	275	0	0
Erbil	457	0	20
Kurdistan Region	847	0	20

Table 7: Number of tourism establishments by type of service and governorates in 2020

Governorate	Parking services Tour services Ceremony hall services Swimming pool service Laundry and ironing service Alcoholic beverage Food Food Government of the service of t	Alcoholic bev	Laundry and iron	Swimming poo	Ceremony hall	Tour servi	Parking ser	Bank services	Currency exchange services	Internet	Hall for plying games	Hall for physical exercise	Normal telephone	Other services		ls and touris vide and do n services	m complexes ot provide
		ices	ge services ices		games	lexercise	phone	rices	Provide	Not provide	Total						
Duhok	51	5	53	4	5	0	43	0	2	113	1	8	55	12	113	2	115
Sulaymaniyah	82	25	67	19	25	7	109	4	5	265	1	23	129	3	265	10	275
Erbil	200	44	137	101	241	19	176	14	31	393	30	54	251	76	451	26	477
Kurdistan Region	333	74	257	124	271	26	328	18	38	771	32	85	435	91	829	38	867

Table 8: Number of hotels, motels, tourism apartments, rooms, beds, night stays and visitors by governorates in 2020

Governorate	No. of	No. of	N	o. of rooi	ms	suites	No. of	No. of night	No. of
	hotels	apartments	Guest	Other	Total		beds	stays	visitors
Duhok	78	534	3,759	300	4,059	220	7,989	328,813	97,545
Sulaymaniyah	169	1,559	7,505	972	8,477	803	15,483	1,185,860	936,798
Erbil	358	2,706	14,862	1,193	16,055	1,617	27,775	1,626,889	992,776
Kurdistan Region	605	4,799	26,126	2,465	28,591	2,640	51,247	3,141,562	2,027,119

Table 9: Number of visitors in tourism establishments by citizenship, bed/day, and governorates in 2020

Governorate	Iraq	į	Non-Iraqi (i	foreign)	Total		
	No of visitors	Bed/ Day	No of visitors	Bed/ Day	No of visitors	Bed/ Day	
Duhok	85,019	276,516	12,526	52,297	97,545	328,813	
Sulaymaniyah	825,160	984,986	111,638	200,874	936,798	1,185,860	
Erbil	630,070	1,165,383	362,706	461,506	992,776	1,626,889	
Kurdistan Region	1,540,249	2,426,885	486,870	714,677	2,027,119	3,141,562	

Table 10: Number of night stays by classification of tourism establishments and governorates in 2020

			Number (of night stays			
Governorate	5-stars	4-stars	3-stars	2-stars	1-star	Local	Total
Duhok	41,245	63,894	34,514	43,400	54,699	91,061	328,813
Sulaymaniyah	133,659	131,950	106,114	125,857	227,326	460,954	1,185,860
Erbil	156,673	663,090	208,081	258,485	211,730	128,830	1,626,889
Kurdistan Region	331,577	858,934	348,709	427,742	493,755	680,845	3,141,562

Table 11: Number of visitors in tourism establishments by classification of tourism establishments and governorate in 2020

			Numbe	r of visitors			
Governorate	5-stars	4-stars	3-stars	2-stars	1-star	Local	Total
Duhok	9,598	23,500	9,921	8,995	19,026	26,505	97,545
Sulaymaniyah	60,188	53,728	186,516	223,231	222,793	190,342	936,798
Erbil	109,096	498,561	93,684	133,661	101,494	56,280	992,776
Kurdistan Region	178,882	575,789	290,121	365,887	343,313	273,127	2,027,119

Table 12: Number of workers in tourism establishments in Kurdistan Region by governorate, sector, gender, citizenship, duty in 2020

e			OW	ners of to	urism			Workers	s with pay					
Governorate	Sector	Gender		ishments t without p	hat work	А	Administration			Services			Total	
			Iraqi	Foreign er	Total	Iraqi	Foreigner	Total	Iraqi	Foreigner	Total	Iraqi	Foreigner	Total
		Male	122	0	122	117	0	117	178	38	216	417	38	455
	Private	Female	0	0	0	14	1	15	32	24	56	46	25	71
		Total	122	0	122	131	1	132	210	62	272	463	63	526
쑹		Male	0	0	0	6	0	6	20	3	23	26	3	29
Duhok	Mixed	Female	0	0	0	0	0	0	0	0	0	0	0	0
_		Total	0	0	0	6	0	6	20	3	23	26	3	29
		Male	122	0	122	123	0	123	198	41	239	443	41	484
	Total	Female	0	0	0	14	1	15	32	24	56	46	25	71
		Total	122	0	122	137	1	138	230	65	295	489	66	555
niyah		Male	216	0	216	527	122	649	411	422	833	1,154	544	1,698
Sulaymaniyah	Private	Female	2	0	2	121	26	147	85	81	166	208	107	315
Sul		Total	218	0	218	648	148	796	496	503	999	1,362	651	2,013
		Male	424	0	424	564	185	749	1,156	1,306	2,462	2,144	1,491	3,635
Erbil	Private	Female	19	0	19	78	15	93	176	199	375	273	214	487
_		Total	443	0	443	642	200	842	1,332	1,505	2,837	2,417	1,705	4,122
		Male	762	0	762	1,208	307	1,515	1,745	1,766	3,511	3,715	2,073	5,788
	Private	Female	21	0	21	213	42	255	293	304	597	527	346	873
L L		Total	783	0	783	1,421	349	1,770	2,038	2,070	4,108	4,242	2,419	6,661
egic		Male	0	0	0	6	0	6	20	3	23	26	3	29
an F	Mixed	Female	0	0	0	0	0	0	0	0	0	0	0	0
Kurdistan Region		Total	0	0	0	6	0	6	20	3	23	26	3	29
Kur		Male	762	0	762	1,214	307	1,521	1,765	1,769	3,534	3,741	2,076	5,817
	Total	Female	21	0	21	213	42	255	293	304	597	527	346	873
		Total	783	0	783	1,427	349	1,776	2,058	2,073	4,131	4,268	2,422	6,690

Tourism Establishment Survey in the Kurdistan Region 2020

Table 13: Wages and allowances paid to workers in tourism establishments by gender, citizenship and sector in 2020 (value in 1000 dinars)

te							Wages								
Governorate	Sector	Gender	Ad	ministratio	ons	Recru	uitment sei	rvices		Total		Allov	vance (in	cash)	Total
Gove	Ň	Ğ	Male	Female	Total	Male	Female	Total	Male	Female	Total	Male	Female	Total	—
		Iraqi	360,430	48,780	409,210	510,180	95,240	605,420	870,610	144,020	1,014,630	16,070	1,840	17,910	1,032,540
	Private	Foreigner	0	2,400	2,400	118,100	70,500	188,600	118,100	72,900	191,000	950	1,220	2,170	193,170
	<u> </u>	Total	360,430	51,180	411,610	628,280	165,740	794,020	988,710	216,920	1,205,630	17,020	3,060	20,080	1,225,710
	_	Iraqi	54,000	36,000	90,000	144,000	28,800	172,800	198,000	64,800	262,800	600	400	1,000	263,800
Duhok	Mixed	Foreigner	0	0	0	21,000	21,000	42,000	21,000	21,000	42,000	0	0	0	42,000
		Total	54,000	36,000	90,000	165,000	49,800	214,800	219,000	85,800	304,800	600	400	1,000	305,800
		Iraqi	414,430	84,780	499,210	654,180	124,040	778,220	1,068,610	208,820	1,277,430	16,670	2,240	18,910	1,296,340
	Total	Foreigner	0	2,400	2,400	139,100	91,500	230,600	139,100	93,900	233,000	950	1,220	2,170	235,170
		Total	414,430	87,180	501,610	793,280	215,540	1,008,820	1,207,710	302,720	1,510,430	17,620	3,460	21,080	1,531,510
	0	Iraqi	3,887,808	1,006,440	4,894,248	2,300,217	494,050	2,794,267	6,188,025	1,500,490	7,688,515	39,410	7,509	46,919	7,735,434
q.	Private	Foreigner	1,465,640	306,000	1,771,640	2,761,439	842,700	3,604,139	4,227,079	1,148,700	5,375,779	20,320	3,100	23,420	5,399,199
naniya		Total	5,353,448	1,312,440	6,665,888	5,061,656	1,336,750	6,398,406	10,415,104	2,649,190	13,064,294	59,730	10,609	70,339	13,134,633
Sulaymaniyah		Iraqi	3,887,808	1,006,440	4,894,248	2,300,217	494,050	2,794,267	6,188,025	1,500,490	7,688,515	39,410	7,509	46,919	7,735,434
7 1	Total	Foreigner	1,465,640	306,000	1,771,640	2,761,439	842,700	3,604,139	4,227,079	1,148,700	5,375,779	20,320	3,100	23,420	5,399,199
		Total	5,353,448	1,312,440	6,665,888	5,061,656	1,336,750	6,398,406	10,415,104	2,649,190	13,064,294	59,730	10,609	70,339	13,134,633

Tourism Establishment Survey in the Kurdistan Region 2020

rat		_					Wages					,			
Governorat e	Sector	Gender	Ad	ministratio	ons	Recru	itment ser	vices		Total		Allov	vance (in	cash)	Total
600	0)	О	Male	Female	Total	Male	Female	Total	Male	Female	Total	Male	Female	Total	
	ø	Iraqi	4,006,142	543,288	4,549,430	5,987,383	754,100	6,741,483	9,993,525	1,297,388	11,290,913	22,037	2,749	24,786	11,315,699
	Private	Foreigner	2,740,450	157,862	2,898,312	7,852,643	1,174,358	9,027,001	10,593,093	1,332,220	11,925,313	5,247	1,036	6,283	11,931,596
Erbil		Total	6,746,592	701,150	7,447,742	13,840,026	1,928,458	15,768,484	20,586,618	2,629,608	23,216,226	27,284	3,785	31,069	23,247,295
Er		Iraqi	4,006,142	543,288	4,549,430	5,987,383	754,100	6,741,483	9,993,525	1,297,388	11,290,913	22,037	2,749	24,786	11,315,699
	Total	Foreigner	2,740,450	157,862	2,898,312	7,852,643	1,174,358	9,027,001	10,593,093	1,332,220	11,925,313	5,247	1,036	6,283	11,931,596
		Total	6,746,592	701,150	7,447,742	13,840,026	1,928,458	15,768,484	20,586,618	2,629,608	23,216,226	27,284	3,785	31,069	23,247,295
	0)	Iraqi	8,254,380	1,598,508	9,852,888	8,797,780	1,343,390	10,141,170	17,052,160	2,941,898	19,994,058	77,517	12,098	89,615	20,083,673
	Private	Foreigner	4,206,090	466,262	4,672,352	10,732,182	2,087,558	12,819,740	14,938,272	2,553,820	17,492,092	26,517	5,356	31,873	17,523,965
	Д	Total	12,460,470	2,064,770	14,525,240	19,529,962	3,430,948	22,960,910	31,990,432	5,495,718	37,486,150	104,034	17,454	121,488	37,607,638
egion	ъ	Iraqi	54,000	36,000	90,000	144,000	28,800	172,800	198,000	64,800	262,800	600	400	1,000	263,800
tan R	Mixed	Foreigner	0	0	0	21,000	21,000	42,000	21,000	21,000	42,000	0	0	0	42,000
Kurdistan Region		Total	54,000	36,000	90,000	165,000	49,800	214,800	219,000	85,800	304,800	600	400	1,000	305,800
<u>*</u>	_	Iraqi	8,308,380	1,634,508	9,942,888	8,941,780	1,372,190	10,313,970	17,250,160	3,006,698	20,256,858	78,117	12,498	90,615	20,347,473
	Total	Foreigner	4,206,090	466,262	4,672,352	10,753,182	2,108,558	12,861,740	14,959,272	2,574,820	17,534,092	26,517	5,356	31,873	17,565,965
		Total	12,514,470	2,100,770	14,615,240	19,694,962	3,480,748	23,175,710	32,209,432	5,581,518	37,790,950	104,634	17,854	122,488	37,913,438

Table 14: Value of in-kind benefits paid to workers in tourism establishments by governorate in 2020 (value in 1000 dinars)

Governorate	Food	Accommo dation	Clothes	Transportati on	Other	Total
Duhok	136,035	40,040	13,325	8,130	7,655	205,185
Sulaymaniyah	1,524,680	457,846	2,116	45,937	138,773	2,169,352
Erbil	4,806,648	3,695,499	116,347	58,281	2,165	8,678,940
Kurdistan Region	6,467,363	4,193,385	131,788	112,348	148,593	11,053,477

Table 15: Participation of tourism establishments for the benefit of workers by governorates in 2020 (value in 1000 dinars)

Governorate	Social insurance	Health insurance	Life insurance	Other	Total
Duhok	55,558	30	800	0	56,388
Sulaymaniyah	449,506	0	0	0	449,506
Erbil	1,736,266	27,043	0	580,370	2,343,679
Kurdistan Region	2,241,330	27,073	800	580,370	2,849,573

Table 16: Value of Purchasing and selling of stored item in tourist establishments by type of items and governorates in 2020 (value in 1000 ID)

Governorate	Items	First storage	Purchasing	Selling	Second storage
	Food	31,409	672,463	952,068	15,607
	Cigarette	262	1,898	3,308	226
	Hookah and molasses	973	8,086	32,393	548
Duhok	Beverages	810	8,214	19,932	606
Bullok	Alcoholic beverages	19,710	86,045	224,738	14,600
	Beer	6,300	93,073	277,519	4,000
	Mineral water	11,922	124,337	111,211	6,420
	Other	5,600	10,323	33,808	2,400
	Total	76,986	1,004,439	1,654,977	44,407

Governorate	Items	First storage	Purchasing	Selling	Second storage
	Food	200,471	3,598,584	7,428,885	163,830
	Cigarette	4,750	31,540	86,000	4,150
	Hookah and molasses	18,089	316,070	1,085,210	18,550
	Beverages	21,200	176,356	489,740	15,450
Sulaymaniyah	Alcoholic beverages	98,250	2,512,360	6,776,130	91,299
	Beer	70,920	1,265,616	3,240,332	50,790
	Mineral water	46,181	632,854	172,854	40,818
	Other	1,250	78,500	160,000	1,900
	Total	461,111	8,611,880	19,439,151	386,787
	Food	308,385	10,080,015	12,717,709	203,080
	Cigarette	14,566	120,949	184,290	12,586
	Hookah and molasses	14,771	254,672	736,821	18,077
	Beverages	26,965	305,445	520,205	18,137
Erbil	Alcoholic beverages	50,462	841,206	1,537,482	36,357
	Beer	34,084	568,138	834,919	30,362
	Mineral water	76,443	489,753	377,526	35,485
	Other	487	9,360	0	1,170
	Total	526,163	12,669,538	16,908,952	355,254
	Food	540,265	14,351,062	21,098,662	382,517
	Cigarette	19,578	154,387	273,598	16,962
Kurdistan Region	Hookah and molasses	33,833	578,828	1,854,424	37,175
(2020)	Beverages	48,975	490,015	1,029,877	34,193
(2020)	Alcoholic beverages	168,422	3,439,611	8,538,350	142,256
	Beer	111,304	1,926,827	4,352,770	85,152
	Mineral water	134,546	1,246,944	661,591	82,723
	Other	7,337	98,183	193,808	5,470
	Total	1,064,260	22,285,857	38,003,080	786,448

Governorate	Items	First storage	Purchasing	Selling	Second storage
	Food	602,873	18,877,955	27,194,307	516,132
	Cigarette	21,819	200,305	313,986	102,182
	Hookah and molasses	54,115	978,513	2,998,187	36,553
Kurdistan Region	Beverages	57,749	608,705	1,484,328	50,717
(2019)	Alcoholic beverages	181,034	5,652,242	12,330,370	167,964
	Beer	108,379	2,863,479	6,361,590	106,746
	Mineral water	128,814	2,012,083	1,195,898	112,614
	Other	6,437	129,599	247,655	7,337
	Total	1,161,220	31,322,881	52,126,321	1,100,245
	Food	641,788	12,820,151	21,229,521	519,238
	Cigarette	5,117	77,648	195,888	5,054
	Hookah and molasses	4,279	88,297	281,707	4,147
Kurdistan Region	Beverages	15,384	302,093	517,141	9,937
(2016)	Alcoholic beverages	151,362	866,938	2,367,741	133,707
	Beer	27,612	492,706	1,391,068	28,873
	Mineral water	411,139	804,342	964,403	33,464
	Other	7,933	48,359	86,759	8,050
	Total	1,264,614	15,500,534	27,034,228	742,470
	Food	396,566	11,572,846	22,762,736	386,729
	Cigarette	42,172	209,144	422,264	35,237
	Hookah and molasses	0	0	0	0
Kurdistan Region	Beverages	58,965	523,410	740,177	49,263
(2013)	Alcoholic beverages	268,724	1,810,620	9,332,402	177,890
	Beer	0	0	0	0
	Mineral water	0	0	0	0
	Other	83,486	3,104,483	4,369,132	546,185
	Total	851,713	17,220,503	34,572,021	1,195,304
	Food	180,550	4,932,428	6,555,024	114,140
	Cigarette	49,550	88,752	183,325	43,710
	Hookah and molasses	0	0	0	0
Kurdistan Region	Beverages	39,260	428,294	827,768	25,469
(2012)	Alcoholic beverages	115,250	917,190	1,863,917	88,648
	Beer	0	0	0	0
	Mineral water	0	0	0	0
	Other	200	626,280	10,505,779	1,590
	Total	384,810	6,992,944	10,505,779	273,557

Table 17: Amount and the value of purchased items in tourism establishments by sector and governorates in 2020 (value in 1000 ID)

		_			Se	ector			Total	
Governorate	Items	units of	Pub	lic		vate	Mix	ced	То	tal
		measurement	Amount	Value	Amount	Value	Amount	Value	Amount	Value
	Rice	KILO	0	0	6,508	11,249	1,210	1,513	7,718	12,762
	Eggs	Package	0	0	6,175	28,264	250	875	6,425	29,139
	Chicken	KILO	0	0	11,983	24,514	1,612	2,419	13,595	26,933
	Sea fish	KILO	0	0	2,088	11,615	395	2,174	2,483	13,789
	River fish	KILO	0	0	0	100	0	0	0	100
	Red meat	KILO	0	0	8,777	102,459	1,714	22,229	10,491	124,688
	Milk and milk product	KILO	0	0	14,329	104,313	822	3,287	15,151	107,600
	Nonpacked dates	KILO	0	0	116	388	0	0	116	388
	Potato	KILO	0	0	13,097	14,987	1,012	810	14,109	15,797
	Mineral water	LTR	0	0	19,546	14,138	1,266	1,140	20,812	15,278
	Sugar	KILO	0	0	2,897	20,134	95	663	2,992	20,797
	Tea & coffee	KILO	0	0	14,202	37,556	1,644	3,288	15,846	40,844
	Oil, fat	KILO	0	0	1,252	3,430	136	543	1,388	3,973
	Tomato paste	KILO	0	0	2,105	440	474	59	2,579	499
	beverages	BOX	0	0	273,096	45,727	12,442	2,265	285,538	47,992
	Beer	BOX	0	0	9,459	12,292	758	671	10,217	12,963
	Various alcoholic beverages	ВОХ	0	0	29,720	79,611	2,607	8,876	32,327	88,487
Duhok	Cigarette of all kinds	GROS	0	0	28,971	66,266	2,846	7,114	31,817	73,380
	Flour	KILO	0	0	1,421	10,895	0	0	1,421	10,895
	Samoon and kind of breads	KILO	0	0	5,918	27,418	443	1,771	6,361	29,189
	Fasolya	KILO	0	0	0	0	0	0	0	0
	Lentil	KILO	0	0	446,962	99,724	120,000	21,583	566,962	121,307
	Chickpea	KILO	0	0	603	7,374	44	840	647	8,214
	Other kind of legumes	KILO	0	0	2,505	78,847	474	14,226	2,979	93,073
	Fruits of all kinds	KILO	0	0	1,327	70,045	600	16,000	1,927	86,045
	All kinds of vegetables	KILO	0	0	509	1,780	95	118	604	1,898
	Bottled juice		0	0	669	7,025	101	1,061	770	8,086
	Confectionery and pastry	KILO	0	0	770	9,234	174	1,089	944	10,323
	Hookah and the taste of hookah		0	0	0	0	0	0	0	0
	Other items		0	0	0	0	0	0	0	0
	Total		0	0	905,005	889,825	151,214	114,614	1,056,219	1,004,439

		ctor			Total					
Governorate	Items	units of	Pub	lic	Priv	ate .	Mix	red	10	tai
		measurement	Amount	Value	Amount	Value	Amount	Value	Amount	Value
	Rice	KILO	0	0	80,820	176,664	0	0	80,820	176,664
	Eggs	Package	0	0	81,739	182,900	0	0	81,739	182,900
	Chicken	KILO	0	0	84,623	209,198	0	0	84,623	209,198
	Sea fish	KILO	0	0	10,382	59,473	0	0	10,382	59,473
	River fish	KILO	0	0	14,662	45,253	0	0	14,662	45,253
	Red meat	KILO	0	0	55,515	451,502	0	0	55,515	451,502
	Milk and milk product	KILO	0	0	139,348	377,677	0	0	139,348	377,677
	Nonpacked dates	KILO	0	0	1,980	7,495	0	0	1,980	7,495
	Potato	KILO	0	0	46,563	32,129	0	0	46,563	32,129
	Mineral water	LTR	0	0	131,772	121,550	0	0	131,772	121,550
	Sugar	KILO	0	0	50,933	289,989	0	0	50,933	289,989
	Tea & coffee	KILO	0	0	141,480	223,955	0	0	141,480	223,955
	Oil, fat	KILO	0	0	22,808	40,978	0	0	22,808	40,978
	Tomato paste	KILO	0	0	89,691	81,560	0	0	89,691	81,560
	beverages	BOX	0	0	2,222,936	276,285	0	0	2,222,936	276,285
	Beer	BOX	0	0	99,038	137,214	0	0	99,038	137,214
	Various alcoholic beverages	вох	0	0	280,014	490,746	0	0	280,014	490,746
Sulaymaniyah	Cigarette of all kinds	GROS	0	0	230,505	266,058	0	0	230,505	266,058
	Flour	KILO	0	0	29,421	37,013	0	0	29,421	37,013
	Samoon and kind of breads	KILO	0	0	21,990	117,710	0	0	21,990	117,710
	Fasolya	KILO	0	0	0	0	0	0	0	0
	Lentil	KILO	0	0	2,887,047	606,080	0	0	2,887,047	606,080
	Chichpea	KILO	0	0	48,667	176,356	0	0	48,667	176,356
	Other kind of legumes	KILO	0	0	52,884	1,265,616	0	0	52,884	1,265,616
	Fruits of all kinds	KILO	0	0	25,694	2,512,360	0	0	25,694	2,512,360
	All kinds of vegetables	KILO	0	0	1,172	31,549	0	0	1,172	31,549
	Bottled juice		0	0	40,084	316,070	0	0	40,084	316,070
	Confectionery and pastry	KILO	0	0	7,680	78,500	0	0	7,680	78,500
	Hookah and the taste of hookah		0	0	0	0	0	0	0	0
	Other items		0	0	0	0	0	0	0	0
	Total		0	0	6,899,448	8,611,880	0	0	6,899,448	8,611,880

					Se	ctor			Total	
Governorate	Items	units of	Pub	lic	Pri	vate	Mixe	ed	10	otal
		measurement	Amount	Value	Amount	Value	Amount	Value	Amount	Value
	Rice	KILO	0	0	136,681	236,350	0	0	136,681	236,350
	Eggs	Package	0	0	100,082	858,833	0	0	100,082	858,833
	Chicken	KILO	0	0	202,055	760,050	0	0	202,055	760,050
	Sea fish	KILO	0	0	9,891	116,197	0	0	9,891	116,197
	River fish	KILO	0	0	56,145	723,745	0	0	56,145	723,745
	Red meat	KILO	0	0	146,530	1,775,706	0	0	146,530	1,775,706
	Milk and milk product	KILO	0	0	154,455	1,234,815	0	0	154,455	1,234,815
	Nonpacked dates	KILO	0	0	11,423	22,310	0	0	11,423	22,310
	Potato	KILO	0	0	127,681	94,719	0	0	127,681	94,719
	Mineral water	LTR	0	0	1,009,445	232,253	0	0	1,009,445	232,253
	Sugar	KILO	0	0	66,038	432,779	0	0	66,038	432,779
	Tea & coffee	KILO	0	0	87,145	458,672	0	0	87,145	458,672
	Oil, fat	KILO	0	0	96,705	275,250	0	0	96,705	275,250
	Tomato paste	KILO	0	0	15,457	78,518	0	0	15,457	78,518
	beverages	BOX	0	0	1,282,848	305,755	0	0	1,282,848	305,755
	Beer	BOX	0	0	119,921	290,073	0	0	119,921	290,073
	Various alcoholic beverages	BOX	0	0	595,261	1,367,237	0	0	595,261	1,367,237
Erbil	Cigarette of all kinds	GROS	0	0	407,947	779,945	0	0	407,947	779,945
	Flour	KILO	0	0	18,359	85,441	0	0	18,359	85,441
	Samoon and kind of breads	KILO	0	0	542,717	121,370	0	0	542,717	121,370
	Fasolya	KILO	0	0	4,110	8,224	0	0	4,110	8,224
	Lentil	KILO	0	0	1,792,852	360,400	0	0	1,792,852	360,400
	Chickpea	KILO	0	0	303,699	265,794	0	0	303,699	265,794
	Other kind of legumes	KILO	0	0	24,042	380,334	0	0	24,042	380,334
	Fruits of all kinds	KILO	0	0	137,946	746,147	0	0	137,946	746,147
	All kinds of vegetables	KILO	0	0	275,950	359,597	0	0	275,950	359,597
	Bottled juice		0	0	3,801	177,462	0	0	3,801	177,462
	Confectionery and pastry	KILO	0	0	960	24,393	0	0	960	24,393
	Hookah and the taste of hookah		0	0	2,721	96,922	0	0	2,721	96,922
	Other items		0	0	0	247	0	0	0	247
	Total		0	0	7,732,867	12,669,538	0	0	7,732,867	12,669,538

Tourism Establishment Survey in the Kurdistan Region 2020

			Sector							
Governorate	Items	units of	Pub	lic		/ate	Mi	xed	То	tal
		measurement	Amount	Value	Amount	Value	Amount	Value	Amount	Value
	Rice	KILO	0	0	224,009	424,263	1,210	1,513	225,219	425,776
	Eggs	Package	0	0	187,996	1,069,997	250	875	188,246	1,070,872
	Chicken	KILO	0	0	298,661	993,762	1,612	2,419	300,273	996,181
	Sea fish	KILO	0	0	22,361	187,285	395	2,174	22,756	189,459
	River fish	KILO	0	0	70,807	769,098	0	0	70,807	769,098
	Red meat	KILO	0	0	210,822	2,329,667	1,714	22,229	212,536	2,351,896
	Milk and milk	KILO			308,132	1,716,805	822	3,287	308,954	1,720,092
	product		0	0						
	Nonpacked	KILO			13,519	30,193	0	0	13,519	30,193
	dates		0	0						
	Potato	KILO	0	0	187,341	141,835	1,012	810	188,353	142,645
	Mineral	LTR			1,160,763	367,941	1,266	1,140	1,162,029	369,081
	water		0	0						
	Sugar	KILO	0	0	119,868	742,902	95	663	119,963	743,565
	Tea & coffee	KILO	0	0	242,827	720,183	1,644	3,288	244,471	723,471
	Oil, fat	KILO	0	0	120,765	319,658	136	543	120,901	320,201
	Tomato paste	KILO	0	0	107,253	160,518	474	59	107,727	160,577
	beverages	BOX	0	0	3,778,880	627,767	12,442	2,265	3,791,322	630,032
	Beer	BOX	0	0	228,418	439,579	758	671	229,176	440,250
	Various	BOX			904,995	1,937,594	2,607	8,876	907,602	1,946,470
Kurdistan	alcoholic		0	0						
Region	beverages	GROS	0	0	667.422	1 112 260	2 046	7,114	670.260	1 110 202
(2020)	Cigarette of all kinds	GROS	0	0	667,423	1,112,269	2,846	7,114	670,269	1,119,383
(2020)	Flour	KILO	0	0	49,201	133,349	0	0	49,201	133,349
	Samoon and	KILO	U	U	570,625	266,498	443	1,771	571,068	268,269
	kind of	KILO			370,023	200,436	743	1,//1	371,008	200,203
	breads		0	0						
	Fasolya	KILO	0	0	4,110	8,224	0	0	4,110	8,224
	Lentil	KILO	0	0	5,126,861	1,066,204	120,000	21,583	5,246,861	1,087,787
	Chickpea	KILO	0	0	352,969	449,524	44	840	353,013	450,364
	Other kind of	KILO			79,431	1,724,797	474	14,226	79,905	1,739,023
	legumes		0	0	,	, ,		,	,	
	Fruits of all	KILO			164,967	3,328,552	600	16,000	165,567	3,344,552
	kinds		0	0						
	All kinds of	KILO			277,631	392,926	95	118	277,726	393,044
	vegetables		0	0						
	Bottled juice		0	0	44,554	500,557	101	1,061	44,655	501,618
	Confectionery	KILO			9,410	112,127	174	1,089	9,584	113,216
	and pastry		0	0			_	_		
	Hookah and				2,721	96,922	0	0	2,721	96,922
	the taste of									
	hookah		0	0	0	247	0	0	0	247
	Other items		0	0	0	247	0	0	0	247
	Total		0	0	15,537,320	22,171,243	151,214	114,614	15,688,534	22,285,857

Table 18: The value of the first and the second storage and the value of sold and purchased goods in tourism establishment in Kurdistan Region by category, sector, and governorate in 2020

Governorate	Classification	Sector	First storage	Purchasing	Selling	Second storage
		Private	30,020	468,694	1,255,357	14,955
	5-stars	Mixed	22,535	115,031	321,641	15,085
		Total	52,555	583,725	1,576,998	30,040
	4-stars	Private	12,676	137,535	10,377	6,395
	4-51015	Total	12,676	137,535	10,377	6,395
	3-stars	Private	6,624	104,794	62,690	3,904
	J-3ta13	Total	6,624	104,794	62,690	3,904
Duhok	2-stars	Private	1,555	58,293	900	1,285
Dullok	2-3(a) 3	Total	1,555	58,293	900	1,285
	1-star	Private	1,856	56,266	0	1,525
	1-3(a)	Total	1,856	56,266	0	1,525
	Local	Private	1,720	63,826	4,012	1,258
		Total	1,720	63,826	4,012	1,258
		Private	54451	889,408	1,333,336	29,322
	Total	Mixed	22535	115,031	321,641	15,085
		Total	76986	1,004,439	1,654,977	44,407
	5-stars	Private	208,000	3,826,636	11,671,942	178,200
	J-stars	Total	208,000	3,826,636	11,671,942	178,200
		Private	83,000	2,294,010	5,035,369	66,990
	4-stars	Total	83,000	2,294,010	5,035,369	66,990
		Private	28,710	746,691	828,242	24,915
	3-stars	Total	28,710	746,691	828,242	24,915
Sulaymaniyah		Private	17,390	233,890	0	22,795
	2-stars	Total	17,390	233,890	0	22,795
		Private	114,946	1,296,231	1,879,349	85,066
	1-star	Total	114,946	1,296,231	1,879,349	85,066
		Private	9,065	214,422	24,249	8,821
	Local	Total	9,065	214,422	24,249	8,821
	Tatal	Private	461,111	8,611,880	19,439,151	386,787
	Total	Total	461,111	8,611,880	19,439,151	386,787

Governorate	Classification	Sector	First storage	Purchasing	Selling	Second storage
	C store	Private	180,590	3,867,408	4,817,759	129,545
	5-stars	Total	180,590	3,867,408	4,817,759	129,545
		Private	227,034	7,053,935	9,566,277	132,627
	4-stars	Total	227,034	7,053,935	9,566,277	132,627
		Private	85,845	1,342,375	2,473,575	61,715
	3-stars	Total	85,845	1,342,375	2,473,575	61,715
		Private	8,861	200,133	41,481	15,500
Erbil	2-stars	Total	8,861	200,133	41,481	15,500
		Private	21,813	155,007	0	14,167
	1-star	Total	21,813	155,007	0	14,167
		Private	2,020	50,680	9,860	1,700
	Local	Total	2,020	50,680	9,860	1,700
	Total	Private	526,163	12,669,538	16,908,952	355,254
		Total	526,163	12,669,538	16,908,952	355,254
		Private	418,610	8,162,738	17,745,058	322,700
	5-stars	Mixed	22,535	115,031	321,641	15,085
		Total	441,145	8,277,769	18,066,699	337,785
	4	Private	322,710	9,485,480	14,612,023	206,012
	4-stars	Total	322,710	9,485,480	14,612,023	206,012
	2	Private	121,179	2,193,860	3,364,507	90,534
	3-stars	Total	121,179	2,193,860	3,364,507	90,534
Kurdistan	2	Private	27,806	492,316	42,381	39,580
Region	2-stars	Total	27,806	492,316	42,381	39,580
Kegion	1 -4	Private	138,615	1,507,504	1,879,349	100,758
	1-star	Total	138,615	1,507,504	1,879,349	100,758
	Local	Private	12,805	328,928	38,121	11,779
	Local	Total	12,805	328,928	38,121	11,779
		Private	1,041,725	22,170,826	37,681,439	771,363
	Total	Mixed	22,535	115,031	321,641	15,085
		Total	1,064,260	22,285,857	38,003,080	786,448

Table 19: Total income from tourism establishments by types, and governorate in 2020 (value in billion ID)

Governorate	Accommodation	Selling	Other income	Total
Duhok	7.527	1.655	1.117	10.298
Sulaymaniyah	46.395	19.439	28.922	94.756
Erbil	104.493	16.909	5.582	126.984
Kurdistan Region	158.414	38.003	35.621	232.038

Table 20: Total income from tourism establishments in Kurdistan Region by classification, sector, and governorates in 2020 (value in 1000 ID)

Governorate	Sector	5-stars	4-stars	3-stars	2-stars	1-star	Local	Total
	Private	2,931,707	2,596,062	894,970	672,224	1,186,823	1,377,578	9,659,364
Duhok	Mixed	638,921	0	0	0	0	0	638,921
	Total	3,570,628	2,596,062	894,970	672,224	1,186,823	1,377,578	10,298,285
Sulaymaniyah	Private	52,272,086	12,651,392	7,252,647	6,058,694	12,280,848	4,240,467	94,756,134
Sulaymaniyah	Total	52,272,086	12,651,392	7,252,647	6,058,694	12,280,848	4,240,467	94,756,134
Erbil	Private	27,601,239	80,800,534	8,519,792	3,961,164	3,636,053	2,465,239	126,984,021
EIDII	Total	27,601,239	80,800,534	8,519,792	3,961,164	3,636,053	2,465,239	126,984,021
	Private	82,805,032	96,047,988	16,667,409	10,692,082	17,103,724	8,083,284	231,399,519
Kurdistan Region	Mixed	638,921	0	0	0	0	0	638,921
Negion	Total	83,443,953	96,047,988	16,667,409	10,692,082	17,103,724	8,083,284	232,038,440

Table 21: Necessaries in tourism establishments by types and governorate in 2020 (value in 1000 ID)

Governorate	Sector	Fuel (Diesel, Gasoline, oil)	Gas	spare item	stationery requirements	Coal	lubrication	Staff supplies (workwear, medical supplies)	Water	Electricity	Other	Total
	Private	1,157,402	25,947	75,454	14,690	4,900	118,583	22,795	198,979	724,660	999,738	3,343,148
Duhok	Mixed	40,000	1,000	1,200	1,300	1,500	3,200	4,000	5,000	16,000	120,000	193,200
	Total	1,197,402	26,947	76,654	15,990	6,400	121,783	26,795	203,979	740,660	1,119,738	3,536,348
Sulaymaniyah	Private	2,237,392	248,251	1,035,101	95,633	45,634	219,487	525,771	462,075	2,859,928	8,611,882	16,341,154
Salaymamyan	Total	2,237,392	248,251	1,035,101	95,633	45,634	219,487	525,771	462,075	2,859,928	8,611,882	16,341,154
	Private	5,587,734	266,113	543,905	278,223	76,234	260,034	865,190	1,000,987	6,806,144	9,679,474	25,364,038
Erbil	Total	5,587,734	266,113	543,905	278,223	76,234	260,034	865,190	1,000,987	6,806,144	9,679,474	25,364,038
	Private	8,982,528	540,311	1,654,460	388,546	126,768	598,104	1,413,756	1,662,041	10,390,732	19,291,094	45,048,340
Kurdistan	Mixed	40,000	1,000	1,200	1,300	1,500	3,200	4,000	5,000	16,000	120,000	193,200
Region	Total	9,022,528	541,311	1,655,660	389,846	128,268	601,304	1,417,756	1,667,041	10,406,732	19,411,094	45,241,540

Table 22: Service expenditure in tourism establishments by type of expenditures, sector and governorates in 2020 (value in 1000 ID)

Governorate	Sector	Building repair	Repairing of other properties	Advertising and printing	Building rent	Renting of fixed properties (except land)	Consultancy, Technical and legal	Communication	Organizing and official audit	Currency exchange and banking services	Staff transportation	Other services	Total
	Private	117,320	50,080	18,415	463,500	11,090	1,050	80,310	300	800	12,830	16,650	772,345
Duhok	Mixed	6,000	5,000	2,200	0	0	0	5,000	0	0	0	3,000	21,200
	Total	123,320	55,080	20,615	463,500	11,090	1,050	85,310	300	800	12,830	19,650	793,545
Cularina antirah	Private	1,253,665	925,467	119,091	2,473,968	22,461	106,056	332,138	73,038	48,290	27,230	58,000	5,439,404
Sulaymaniyah	Total	1,253,665	925,467	119,091	2,473,968	22,461	106,056	332,138	73,038	48,290	27,230	58,000	5,439,404
	Private	1,856,301	1,436,587	2,101,732	5,892,284	1,948	104,710	951,694	174,219	162,124	349,948	1,027,174	14,058,721
Erbil	Total	1,856,301	1,436,587	2,101,732	5,892,284	1,948	104,710	951,694	174,219	162,124	349,948	1,027,174	14,058,721
	Private	3,227,286	2,412,134	2,239,238	8,829,752	35,499	211,816	1,364,142	247,557	211,214	390,008	1,101,824	20,270,470
Kurdistan	Mixed	6,000	5,000	2,200	0	0	0	5,000	0	0	0	3,000	21,200
Region	Total	3,233,286	2,417,134	2,241,438	8,829,752	35,499	211,816	1,369,142	247,557	211,214	390,008	1,104,824	20,291,670

Tourism Establishment Survey in the Kurdistan Region 2020

Table 23: Exchanges expenditures in tourism establishments by type of expenditures, sector and governorate in 2020 (value in 1000 dinars)

Governorate	Sector	Taxes and fees (except income tax)	Participation and membership	Charity and handout	life insurance	Expenditures of the previous years	Emergency Expenditures	Capital loss	Other	Total
	Private	114,410	1,400	7,600	0	0	7,830	0	306	131,546
Duhok	Mixed	6,000	0	100	0	0	500	0	0	6,600
	Total	120,410	1,400	7,700	0	0	8,330	0	306	138,146
	Private	487,720	2,162,420	133,499	0	21,000	0	82,400	6,000	2,893,039
Sulaymaniyah	Mixed	0	0	0	0	0	0	0	0	0
	Total	487,720	2,162,420	133,499	0	21,000	0	82,400	6,000	2,893,039
	Private	6,814,160	62,039	59,368	2,023,018	54,956	102,757	232,688	279,498	9,628,484
Erbil	Mixed	0	0	0	0	0	0	0	0	0
	Total	6,814,160	62,039	59,368	2,023,018	54,956	102,757	232,688	279,498	9,628,484
	Private	7,416,290	2,225,859	200,467	2,023,018	75,956	110,587	315,088	285,804	12,653,069
Kurdistan Region	Mixed	6,000	0	100	0	0	500	0	0	6,600
58.5.1	Total	7,422,290	2,225,859	200,567	2,023,018	75 <i>,</i> 956	111,087	315,088	285,804	12,659,669

Table 24: Expenditure of goods, services and exchanges in tourism establishments by governorate in 2020 (value in 1000 ID)

Governorate	Necessary goods	Ex	penditures	Total
Governorate	Necessary goods	services	Exchanges	TOtal
Duhok	3,536,348	793,545	138,146	4,468,039
Sulaymaniyah	16,341,154	5,439,404	2,893,039	24,673,597
Erbil	25,364,038	14,058,721	9,628,484	49,051,243
Kurdistan Region	45,241,540	20,291,670	12,659,669	78,192,879

Table 25: Interest, land rent, estimated rent of buildings and equipment in tourist establishments by governorate in 2020 (value in 1000 ID)

governorate	Received interest	Paid interest	Received land rent	Paid Land rent	Estimated rent			
					Building	Equipment	Total	
Duhok	0	0	0	500	1.652	5.283	6.935	
Sulaymaniyah	0	0	0	0	4.077	12.703	16.780	
Erbil	0	0	0	39.597	14.525	34.160	48.685	
Kurdistan Region	0	0	0	40.097	20.255	52.146	72.401	

Table 26: Value of fixed properties by governorates in tourism establishments in 2020 (1000 ID)

Governorate	Balance at the beginning of the year	Added during the year			Discarded properties		Depreciation of the current year	Balance at the end of the
		Purchased properties			Book value			
		New	Used	Importing	sold	Removed	current year	year
Duhok	216,922,621	0	0	156,350	0	23,590	4,633,706	212,421,675
Sulaymaniyah	919,674,845	614,979	42,750	811,863	39,958	17,764	13,046,551	908,040,164
Erbil	1,205,218,853	1,499,269	121,880	31,962	193,840	28,245	31,929,414	1,174,720,465
Kurdistan Region	2,341,816,319	2,114,248	164,630	1,000,175	233,798	69,599	49,609,671	2,295,182,304

Table 27: Value of fixed properties at the ends of the year by type, sector & governorate in tourism establishments in 2020

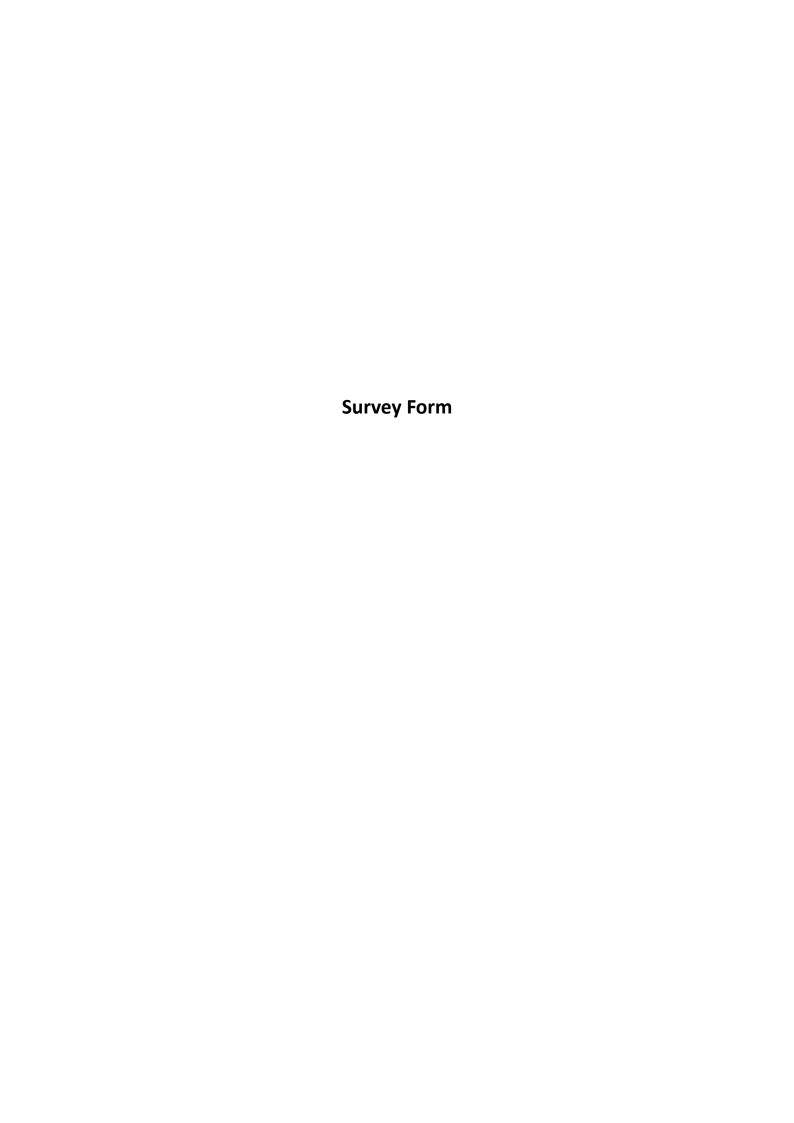
Governorate	Sector	Land	Building	Equipment	Kitchen tools and appliances	Transportation means	Other	Total
	Private	33,973,428	132,078,104	5,180,871	362,413	26,506	98,405	171,719,727
Duhok	Mixed	6,000,000	34,574,400	77,000	9,500	21,384	19,664	40,701,948
	Total	39,973,428	166,652,504	5,257,871	371,913	47,890	118,069	212,421,675
Culaymaniyah	Private	718,067,799	160,113,357	19,650,855	8,894,492	1,313,661	0	908,040,164
Sulaymaniyah	Total	718,067,799	160,113,357	19,650,855	8,894,492	1,313,661	0	908,040,164
	Private	442,971,240	668,613,639	47,845,618	3,876,293	11,304,982	108,693	1,174,720,465
Erbil	Total	442,971,240	668,613,639	47,845,618	3,876,293	11,304,982	108,693	1,174,720,465
	Private	1,195,012,467	960,805,100	72,677,344	13,133,198	12,645,149	207,098	2,254,480,356
Kurdistan Region	Mixed	6,000,000	34,574,400	77,000	9,500	21,384	19,664	40,701,948
	Total	1,201,012,467	995,379,500	72,754,344	13,142,698	12,666,533	226,762	2,295,182,304

Table 28: Balance at the end of the year in tourism establishments by category, properties, and governorate in 2020 (1000 ID)

Governorate	Type of properties	5-star	4-star	3-star	2-star	1-star	National	Total
	Land	7,200,002	12,999,002	4,168,004	2,898,402	6,473,004	6,235,014	39,973,428
	Building	75,801,517	47,884,354	13,088,724	8,953,147	11,613,833	9,310,929	166,652,504
	Equipment	2,064,281	1,911,996	271,361	243,895	336,362	429,976	5,257,871
Duhok	Kitchen tools and appliances	103,181	126,330	43,046	21,698	30,959	46,699	371,913
	Transportation means	31,104	11,665	0	0	5,121	0	47,890
	Other	45,665	41,229	8,584	4,640	6,451	11,500	118,069
	Total	85,245,750	62,974,576	17,579,719	12,121,782	18,465,730	16,034,118	212,421,675
	Land	48,656,000	540,478,000	32,725,000	59,144,800	19,991,999	17,072,000	718,067,799
	Building	25,024,014	25,594,659	50,291,791	36,651,182	14,254,488	8,297,223	160,113,357
	Equipment	9,957,038	2,495,204	1,962,395	2,018,742	2,258,849	958,627	19,650,855
Sulaymaniyah	Kitchen tools and appliances	3,359,647	3,097,218	778,282	673,095	696,863	289,405	8,894,510
	Transportation means	656,832	239,760	103,095	0	313,956	0	1,313,643
	Other	0	0	0	0	0	0	0
	Total	87,653,531	571,904,841	85,860,563	98,487,819	37,516,155	26,617,255	908,040,164

Tourism Establishment Survey in the Kurdistan Region 2020

Governorate	Type of properties	5-star	4-star	3-star	2-star	1-star	National	Total
	Land	112,712,200	118,608,040	100,815,000	55,729,000	19,967,000	35,140,000	442,971,240
	Building	56,688,248	484,687,445	28,045,953	31,554,784	28,068,729	39,568,480	668,613,639
	Equipment	13,993,714	21,350,179	3,073,200	3,947,199	4,285,286	1,196,040	47,845,618
Erbil	Kitchen tools and appliances	1,658,706	931,666	611,598	336,193	232,200	105,930	3,876,293
	Transportation means	797,659	541,984	0	160,499	0	9,804,840	11,304,982
	Other	0	105,592	0	3,101	0	0	108,693
	Total	185,850,527	626,224,906	132,545,751	91,730,776	52,553,215	85,815,290	1,174,720,465
	Land	168,568,202	672,085,042	137,708,004	117,772,202	46,432,003	58,447,014	1,201,012,467
	Building	157,513,779	558,166,458	91,426,468	77,159,113	53,937,050	57,176,632	995,379,500
	Equipment	26,015,033	25,757,379	5,306,956	6,209,836	6,880,497	2,584,643	72,754,344
Kurdistan	Kitchen tools and appliances	5,121,534	4,155,214	1,432,926	1,030,986	960,022	442,034	13,142,716
Region	Transportation means	1,485,595	793,409	103,095	160,499	319,077	9,804,840	12,666,515
	Other	45,665	146,821	8,584	7,741	6,451	11,500	226,762
	Total	358,749,808	1,261,104,323	235,986,033	202,340,377	108,535,100	128,466,663	2,295,182,304



وهزارهتی پلان دانان – دهستهی ثاماری ههریّمی کوردستان Www.krso.gov.krd